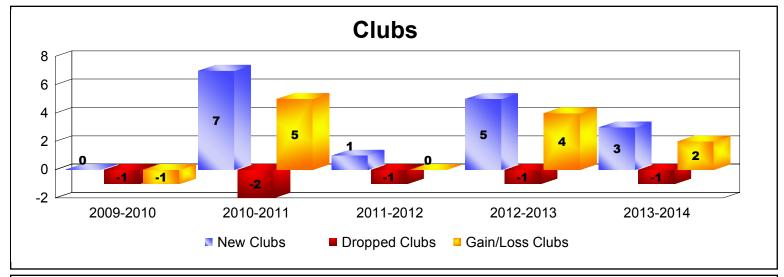
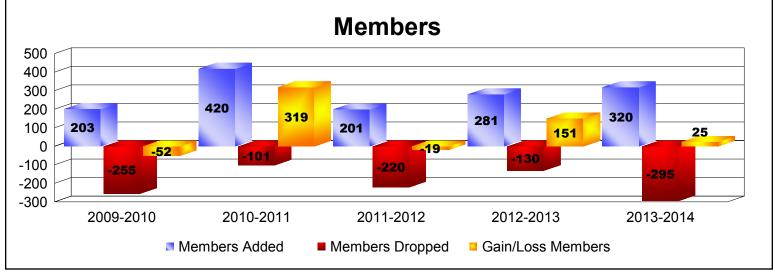
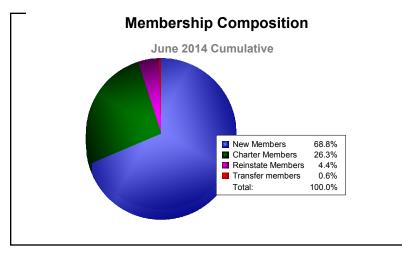
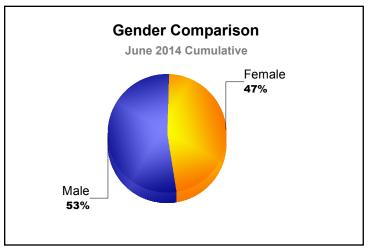
District M 1 As of June 2014 Cumulative

Year	New Clubs	Dropped Clubs	Gain/ Loss Clubs	New Members	Charter Members	Reinstate Members	Transfer Members	Total Member Added	Total Members Dropped	Gain/ Loss Members
2009-2010	0	-1	-1	73	0	129	1	203	-255	-52
2010-2011	7	-2	5	170	217	33	0	420	-101	319
2011-2012	1	-1	0	117	62	21	1	201	-220	-19
2012-2013	5	-1	4	162	116	3	0	281	-130	151
2013-2014	3	-1	2	220	84	14	2	320	-295	25
Average	3	-1	2	148	96	40	1	285	-200	85









MBR0065 Page 1 of 1 9/2/2014 12:32:39PM